

Vacuum switches



- Switching point easily adjustable.
- High overpressure resistance and long working life even under harsh operating conditions.
- Type 0150 as a changeover switch and with the possibility for manifold mounting.
- Type 0151 as normally open or normally closed.

0150 / 0151 Technical data

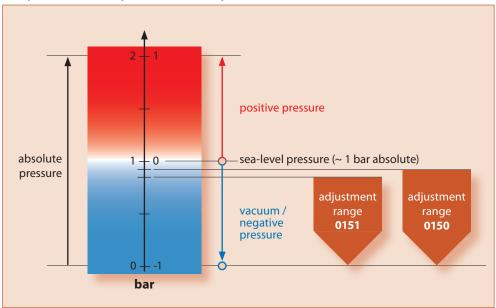
Туре:	0150	0151
Voltage:	max. 250 V	max. 42 V
Contact rating:	see table below*	\leq 4 A / 100 VA
Temperature stability:	-20 °C − +100 °C	-5 °C − +120 °C
Switching frequency:	200 /	min.
Mechanical life expectancy:	10 ⁶ cy	cles
Pressure rise rate:	≤ 1 ba	r/ms
Vibration resistance:	10 g / 5 — 200 l	Hz sine-wave
Shock resistance:	294 m/s ² ; 14 ms	half-sine-wave
Body material:	aluminium	brass
Degree of protection:	IP65 socket device fitted	IP65, terminals IP00
Weight in grams:	approx. 270 g	approx. 140 g

***0150 Electrical values** (for technical explanation see also page 9)

Rated operating voltage U _e :	Rated operational current I _e / Application category
250 Volt AC 50 / 60 Hz	5 Ampere / AC 12
250 Volt AC 50 / 60 Hz	1 Ampere / AC 14
24 Volt DC	3.5 / 3.5 Ampere / DC 12 / DC 13
50 Volt DC	2 / 1 Ampere / DC 12 / DC 13
75 Volt DC	1 / 0.5 Ampere / DC 12 / DC 13
125 Volt DC	0.3 / 0.2 Ampere / DC 12 / DC 13
250 Volt DC	0.25 / 0.2 Ampere / DC 12 / DC 13
Rated insulation voltage U _i :	300 Volt
Rated operating current U _{imp} :	2.5 kV
Rated thermal current I _{the} :	6 Ampere
Switching overvoltage:	< 2.5 kV
Rated frequency:	DC and 50 / 60 Hz
Short circuit current rating of the device:	to 6.3 Ampere
Rated short-circuit current:	< 350 Ampere
Tightening torque of terminal screws:	< 0.35 Nm
Cable diameter:	0.5 – 1.5 mm ²



Comparison absolute pressure / relative pressure



Indication: Desired switching points within the range of the vacuum have to be indicated relatively to the atmospheric pressure (normal pressure).

Accessories



Rubber protective cap for series 0151

with central cable feed for 1.5 – 5 mm cable diameter

With fitted cap IP54

Suitable for voltages up to 42 V

Order number:



Rubber protective cap for series 0151

with two cable entries for 1.7 – 2.2 mm cable diameter

With fitted cap IP54

Suitable for voltages up to 42 V

Order number:



Socket device with indicator light

for series 0150

acc. to DIN EN 175301-803-A (DIN 43650) Screw fixing Pg9 (cramping of cable to 6-9 mm)

With fitted socket device IP65

Suitable for 24 V or 250 V

Order number:

1-1-66-621-010

1-1-66-621-003

24 VDC: 1-1-61-652-021

250 VAC: 1-1-61-652-020





CE marking

SUCO vacuum switches rated with a voltage up to 250 V are covered by the Low Voltage Directive 73/23/EEC.
An EC Declaration of Conformity has been issued for these vacuum switches and is on file at our offices. The corresponding switches bear the CE mark in our catalogue.

Degree of protection IPXX

The type approval does not apply without restriction to all environmental conditions. It is the responsibility of the user to check whether the electrical connection complies with regulations other than those stated and whether it can be used for special applications which could not be foreseen by us.

Oxygen warning!

When using oxygen, the relevant safety regulations must be observed. In addition, we recommend that a maximum operating pressure of 10 bar must not be exceeded.





0150

Vacuum switch 250 V, with built-in changeover switch





- Aluminium body
- Max. voltage 250 V
- Overpressure safe up to 20 bar¹⁾
- With socket device similar to DIN EN 175301 (DIN 43650)
- Hysteresis approx. 50 150 mbar (non-adjustable)

With female thread



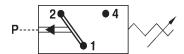
p _{max.} Adjustment range in mbar (rel.) Tolerance in (at room ter	Ihread	Order number:
---	--------	---------------

0150 Vacuum switch

JIJO Vac	aaiii Swittii								
201)	100 – 950	± 50	G 1/8 female	0150	456	15	4	001	

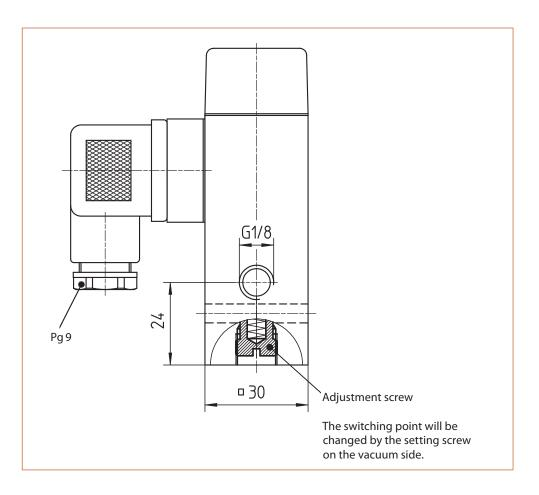
Diaphragm material – areas of application

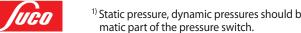




- Our pressure switches are also available with factory pre-set switching points.
- For further technical data and accessories see page 50/51.







¹⁾ Static pressure, dynamic pressures should be 30 to 50% lower. These values refer to the hydraulic or pneumatic part of the pressure switch

0151

Vacuum switch 42 V, normally open or normally closed

- Brass body
- With M3 screw or spade terminals
- Max. voltage 42 V
- Overpressure safe up to 35 bar¹⁾



hidra[matic]

p_{max.} in bar Adjustment range in mbar (rel.) Tolerance in mbar (at room temperature) Thread Order number:

0151 Vacuum switch with screw terminals, normally open (no) \rightarrow |:

35	200 – 950	± 100	G 1/8 female	0151	452	15	3	001
----	-----------	-------	--------------	------	-----	----	---	-----

0151 Vacuum switch with M3 screw terminals, normally closed (nc) \rightarrow :

35 ¹⁾	200 – 950	± 100	G 1/8 female	0151	453	15	3	001	
------------------	-----------	-------	--------------	------	-----	----	---	-----	--

0151 Vacuum switch with spade terminals, normally open (no) \rightarrow |:

35 ¹⁾	200 – 950	± 100	G 1/8 female	0151	454	15	3	001	
------------------	-----------	-------	--------------	------	-----	----	---	-----	--

0151 Vacuum switch with spade terminals, normally closed (nc) \rightarrow :

		=	-	•				
35 ¹⁾	200 – 950	± 100	G 1/8 female	0151	455 15	3	001	Ì

Diaphragm material - areas of application

FKM	Air, oils, greases, fuels				3	
Temperat	ure range: -5°C – + 120° C	¥	↓	↓	¥	↓
Order n	umber:	0151 -	XXX	15	- 3 -	- 001

With female thread



With female thread



- Our pressure switches are also available with factory pre-set switching points.
- For further technical data and accessories see page 50/51.



¹⁾ Static pressure, dynamic pressures should be 30 to 50% lower. These values refer to the hydraulic or pneumatic part of the pressure switch.